

# Episodes 1 – 6



**Spoiler Warning!** 

Read at your own risk

# Summary

About this walkthrough	3
Character List	4
Episode 1 – A Fresh Start	5
Episode 2 – Raw Experience	15
Episode 3 – Spy Novel	18
Episode 4 – Refresh	21
Episode 5 – Fresh Parties	25
Episode 6 – The Return	28

# About this walkthrough

This guide has been written to be as spoiler-free as possible, but even so, there might be some story spoilers. Read it at your own risk.

This is the complete official guide written by Oppai-Man.

Intending to avoid spoilers, some sections of the game were deliberately omitted due to not having any choices to be made.

If you find any typos, inconsistencies, or something else you suspect needs correction, please report to me on my Discord server.

Discord: <a href="https://discord.gg/oppaiman">https://discord.gg/oppaiman</a>

This walkthrough is intended to help you make the optimal choices and let you know how a girl reacts to them. We recommend that you use the walkthrough after one initial playthrough to find collectibles and unlock lewd scenes.

That said, how you choose to use this walkthrough is entirely up to you.


What you will find here:

- · Hints on recommended actions.
- Show how girls react to your actions.
- Warnings about the consequences of your actions.


This walkthrough is a work in progress, until FreshWomen is fully developed.



# **Character List**







# **Fresh Ladies**











# Side characters











# Episode 1 – A Fresh Start

### **Scene location: Your bedroom**

Name your character.

### **Meeting Lily**

You: "Maybe I should change clothes first."

Nah this is fine: < New dialogue later>

Change clothes: <Nothing>

Lily "I don't like using my husband's name."

Ask about her husband: <New scene later>

Ask her about her last name: <New scene later>

Better not ask anything: <Nothing>

Lily "But you may call me just Lily."

Call her Mrs. Alderson: <Nothing>

Call her Lily: RP Lily (Relationship Points) + 1

### **Scene location: Bus stop**

You "What should I do?"

Wait and talk to the girl: <New scene>

Take the bus: < Nothing>

### **Scene location: Mall**

### **Bookstore**

Chloe "And that one."

Get the book: RP Chloe + 1

Let her get it: <Fan service>

Chloe "Are you into books?"

Of course: RP Chloe + 1 and opens a new dialogue option:

Chloe "Do you have a favorite literary genre?"

Fiction: RP Chloe + 1

Non-fiction: <Nothing>

Nah: < Nothing>

Dylan "Are you joining the Book Club then?"

Sure: FP Dylan (Friendship Points) + 1

Maybe: <Nothing>

Dylan "Will you help me, bro?"

Okay: FP Dylan + 1

Not sure: < Nothing>

#### Café

Alyssa "Please tell me you didn't see that."

See what?: RP Alyssa + 1

Do you mean you dancing?: <Nothing>

Alyssa "How about we get you an Americano, so you don't get scared off too quickly, huh?"

<These answers do not affect any stats>

Alyssa "I like to practice some dance moves when there's no one around."

Sorry for ruining your moment: RP Alyssa + 1

I'm glad I got a glimpse: <Nothing>

Alyssa "I am used to dancing in public."

Comment on her great shape: <Fan service>

Don't say anything: <Nothing>

Alyssa "I could... If you say yes to at least trying one dance lesson at my school."

<Both choices here affect later dialogues with her. You will have another opportunity to answer this question>

#### **Arcade**

You "How should I play it?"

Fair game: <You win and find out how old Julia is>

Let's crush her: <You win but do not find out how old Julia is>

Maybe I should just let her win: <You lose and unlock a new dialogue option>

You "This little brat!"

Ask for a rematch: <You win but do not find out how old Julia is>

Don't say anything: <You lose and do not find out how old Julia is>

#### Susan's store

<Saying hi to Sue or not does not affect any stats>

<Ask any questions to Susan, they do not affect any stats>

### **Scene location: Back home**

### **First impressions**

You will think about the girls you have met, deciding your first impression of them. This is supposed to guide you towards your favorite girl(s).

Picking the first option: RP + 2 with the girl

Picking the second option: RP + 1 with the girl

Picking the third option: <Nothing>

### The neighbor

You "There's a light on down there."

Knock on door: <Continues the scene>

Look closer: <You learn the neighbor's name>

You "She didn't close the door all the way."

Peek: <Lewd renders>

Leave: < Nothing>

### Scene location: Lily's house

You "And I was wondering if I could borrow one from you."

Joke: RP Lily + 1

Don't joke: <Nothing>

Lily "Would you care for a cup of tea?"

<These answers do not affect any stats>

### **Scene location: College**

### On your way to the library

Dylan "I can talk to her if you want me to."

<Dylan will remember this choice>

### Library

Chloe "Are you here to see our club?"

If you agreed to join the book club: <New dialogue options>

<These answers do not affect any stats, but if you have accepted Dylan's help, he will say something and then RP Chloe + 1>

Chloe "This section is filled with old books that no one cares about."

Not even you?: RP Chloe + 1

What are they about?: < Nothing>

Dylan " So, do you want Chloe to investigate it?"

Do it: RP Chloe + 1

Don't do it: < Nothing>

### Scene location: Susan's store

#### The delivery

You "I'm still on time to meet Susan, thanks to him."

Hello, Susan: <Nothing>

Hey, boss: RP Susan + 1

#### Susan "Do you have any questions?"

<These answers do not affect any stats>

### Scene location: Client's house

#### The client

You "I think I know where this is going..."

Take the jeans off: <Lewd scene with Mae>

Don't take them off: <Nothing>

### **Scene location: The streets**

### **Meeting Alyssa**

You "I think she saw me."

<These answers do not affect any stats>

### Alyssa "Oh, really?!"

Take shirt off: <Alyssa will remember this choice>

Don't take it off: <Nothing>

### Alyssa "I'm not making any promises!"

Check her out: <Fan service>

Don't check her out: < Nothing>

### **Scene location: Home**

### Waking up

You "(What the fuck?!)"

<These answers do not affect any stats>

Sue "C'mon, auntie has a job for you."

Think a joke about 'auntie': < Nothing>

Ignore it: RP Sue + 1

### **Call from Chloe**

Chloe "Did I wake you up?"

No: RP Chloe + 1

No, but another girl did: <Nothing>

# Scene location: Road trip with Sue

#### In the car

Sue "Here, I went ahead and got you some coffee."

Thanks: RP Sue + 1

Say nothing: <Nothing>

Sue "Auntie isn't an open book."

Tell her about the magazine: RP Sue + 1

Don't tell her: < Nothing>

# **Scene location: The Beach House**

Here are listed the locations of special renders and the key needed to complete this segment.

### **Storage room:**

Inside the box to the left.




### **Bathroom:**

Behind the sink.



### Piano room:

Click on the piano to see the reward.





### Kitchen:

On the stool to the left.



### **Bedroom:**

The key can be found here (marked in red), while the render is under the mattress.



### **Outside:**

On the couch.



#### Suitcase room:

On the floor.



### Scene location: Beach with Sue

### In the car

You "No fucking way."

Check her out: <Fan service>

Compliment: < Nothing>

Don't do anything: < Nothing>

Sue "Will you keep an eye on her for me?"

<Sue will remember your choice>

### **Scene location: Home**

### **Call from Julia**

You "Should I be really taking too much of her time like that?"

Sure: RP Julia + 1

Nope: <Nothing>

# Scene location: Lily's house

Lily "Hey."

<These answers do not affect any stats>

Lily "Should I pour you some?"

<These answers do not affect any stats>

### Lily "Did you use to do that a lot?"

Check her out: <Fan service>

Don't check her out: <Nothing>

You "Our sink used to get clogged all the time." If you said yes to drinking wine

<These answers do not affect any stats>

### Lily "Fine. What do you want to see?"

<These answers do not affect any stats, but each will grant you a different scene>

# Enjoy the last scenes of the episode.

# Episode 2 – Raw Experience

### **Scene location: The Station**

### **Meeting Dylan**

You: "Pick yours and I'll drink the other one"

<These answers do not affect any stats>

### **Scene location: Home**

#### **Phone call with Chloe**

Chloe "Maybe Dylan is right, and I should become a P.I."

Compliment her: RP Chloe + 1

Don't say anything: <Nothing>

You "But when it comes to me, I..."

Get mad: <Nothing>

Joke: RP Chloe + 1

You "Tell me everything!"

Tell her: <RP Chloe + 1, and she will remember it>

Get mad: <Nothing>

### **Scene location: Dance Studio**

### **Meeting Alyssa**

You "Well..."

Join them: RP Alyssa + 1

Not sure: < Nothing>

You "Yeah, she is pretty."

Lean in for a kiss: RP Alyssa + 2

Don't do anything: < Nothing>

### **Scene location: Home**

### Thinking about Julia

You "Maybe more than just friends?" – only if you were okay with hanging out with her.

Best friends: <Nothing>

Friends with benefits: RP Julia + 1

Possible relationship: RP Julia + 2

### **Playing with Julia**

You "What should I do?"

Exploit the glitch in the controller: <New options>

You "What should I do?"

Use the glitch again: < Nothing>

Don't use it a second time: RP Julia + 1

You "Fine"

Look: <Fan service>

Don't look: <Nothing>

Don't do anything: < Nothing>

You "Should I be doing this?"

Kiss her: <RP Julia + 1 and new options>

Julia "I have to run home soon!"

Ask her to stay: RP Julia + 1

Let her go: < Nothing>

Don't kiss her: RP Julia - 1

# **Scene location: Storage room**

### **Helping Sue**

<u>Sue "Are you sure?"</u> – only if you hadn't agreed to helping her in episode 1.

Help Sue: RP Sue + 1

Yes, I'm sure: <Nothing>

Sue "No need to stare at me like that..."

Hug her: RP Sue + 1

Do not hug her: < Nothing>

Sue "I think I can do something for you."

Ask her to stop: <Nothing>

I want to see where this goes: <RP Sue + 1 and new options>

Sue "I want you on my hand."

Take it easy, Sue: RP Sue + 1

How about you in my hand: RP Sue + 2

# Enjoy the last scenes of the episode.

# Episode 3 – Spy Novel

### Scene location: Susan's car

### **Talking to Susan**

Susan: "What did you remember?"

<Susan will remember your choice>

### **Scene location: The Station**

### Dylan's trial

You: "I might have told you that Dylan pretends to be Russian, and now you're offended."

Defend Dylan: FP Dylan + 1

Blame Dylan: <Nothing>

#### The test

You: "I should resist... right?"

Surrender to Devilla: <You fail the test and Dylan must deal with the consequences alone>

Resist some more: <Moves to phase two of the test>

Angela: "You can spend the whole day here with me if you want to. "

Surrender to Angela: <You fail the test and Dylan must deal with the consequences alone>

Hold on a little longer: <Moves to the final phase of the test>

Devilla: "So, what is your choice?"

Stay: <Pass the test and have a threesome - Dylan and the girls will mention it later>

Leave: <Pass the test>

# Scene location: The Café

### **Chloe & Alyssa**

Alyssa: "What do you say, MC?"

Accept: RP Alyssa + 1 and RP Chloe + 1

Refuse: <They will remember this choice>

### **Just Chloe**

Chloe: "Did something happen?"

Tell the truth: RP Chloe + 1

Make up a story: <Nothing>

### Just Alyssa

You: "Pleeease?"

Agree to help her: RP Alyssa + 1

You "This must be a big deal for her." – only if you kissed her in episode 2

Hug her tighter: <She will remember that>

Leave it like that: < Nothing>

Don't help: <Nothing, and she will remember your choice>

**Scene location: Bookstore** 

**Meeting Chloe again** 

Chloe: "What do you think, MC?"

Good idea: RP Chloe + 1

Bad idea: < Dylan will remember this choice>

Scene location: Dylan's van

**Holding hands with Chloe** 

You: "Did this hand holding mean something more?"

<This choice will be brought up again in future dialogue>

### **Holding hands with Chloe**

Chloe: "You're right, this is none of our business."

Open the lid: <A lewd scene involving Lily and Susan>

Close the lid: <Nothing>

### Scene location: Chloe's house

### **Getting intimate with Chloe**

You: "(What do I do?)"

Keep going: - only available if you have 8 or more RP with Chloe < Moves to the next scene>

Remove clothes: <Sex scene with Chloe>

Stop that: <You don't have sex with Chloe>

Stop her: <The scene ends, and you don't have sex with Chloe>

### **Conversation with Chloe**

Chloe "Should I be feeling bad about this?" – only available if you had sex with Chloe

No: RP Chloe + 1

A little: <Nothing>

Maybe about the lying part: <Nothing>

# Enjoy the last scenes of the episode.

# Episode 4 – Refresh

### Scene location: Lily's house

### **Meeting Sam**

Sam: "You can call me Sam."

Shake his hand: RP Lily + 1

Don't shake his hand: <Nothing>

#### Sam's barbecue

You: "You know what, Sam..."

I fucked your wife: RP Lily - 1

You're the shitty one: RP Lily + 1

### Scene location: MC's house

### **Calling Mom**

Mother: "Are you excited?"

Yes, but...: <MC's Mother will remember this choice>

No: <MC's Mother will remember this choice>

### **Scene location: Restaurant**

#### **Lunch with Julia**

Only available if you have kissed Julia in episode 2

MC: "Oh..."

Kiss Julia: RP Julia + 1

Hug Julia: <MC's Mother will remember this choice>

### Scene location: MC's house

### **Emily visits you**

Emily: "And you will fuck me."

Agree with Emily: RP Emily + 1 < And a sex scene with Emily>

Disagree with Emily: <Emily gets disappointed, and will remember this choice>

### **Scene location: The Beach House**

### **Talking to Susan**

Susan: "Is that it?"

Agree with her: < Opens new dialogue options>

Susan: "Was it with you?" – only available if you tried telling the truth to Susan in episode 3

Yes: < Nothing>

No (lie): RP Susan - 1

Tell the truth: < Opens new dialogue options>

Susan: "What truth, MC?"

I was spying on you:

Sue: "I... I hm...":

No, I did it myself: RP Sue + 1

She knew all about it!: RP Sue - 1

Sue sent me to spy on you: RP Sue - 1

### **Talking to Susan and Sue**

Sue: "I just wanted to know what happened to my uncle!" – only available if Susan knows that Sue was spying on her

Tell what happened: <Sue will remember this choice>

Don't say anything: <Sue will remember this choice>

### **Talking to Susan outside**

<u>You: "(What to do?)"</u> – only available if you tell Susan the truth. Also, if you tell her about Sue spying, you need to tell what happened to Charlie

Take the job: <This choice will affect your future in episode 5>

Don't take the job: <This choice will affect your future in episode 5>

### **Scene location: The Beach House**

### **Talking to Sue outside**

Sue: "So?" - only available if you had sex with Sue in episode 2, and didn't tell Susan she was spying on her

Drive: RP Sue + 1

Don't drive: < Nothing>

### **Scene location: The Beach House**

### **Talking to Sue outside**

Sue: "Why? Do you need a place to stay or something?" - only available after talking to Sue outside of Susan's house

Ask to stay at her house: <You will be able to choose to stay at Sue's house at the end of the episode> - only available if you have 7 or more RP with Sue

### **Scene location: The Beach**

#### The beach

Sue "You became my roommate not even a minute ago and you're already thinking about fucking me?"

Yeah: <You have sex with Sue>

No: < Nothing>

Do not ask: < Nothing>

### **Scene location: The Beach**

#### The beach

Sue "Where does your mind go?"

90% (Sex): <You have sex with Sue>

10% (Other matters): <Nothing>

### Scene location: MC's house

### Emily's key

You: "(I wonder if...?)"

Try the key: <Nothing>

Don't try it: < Nothing>

### On the phone with Dylan

Dylan: "Or do you not want to arrive in style?"

I want style: FP Dylan + 1

I want normalcy: <Nothing>

<This choice changes how MC arrives at college>

**Scene location: College Library** 

### Chloe's apology

Chloe: "Maybe I took things too far." - only available if you didn't have sex with Chloe in episode 3

It was too much: <Nothing>

It's fine: RP Chloe + 1

### **Scene location: Dance Studio**

### The step

Alyssa: "Would you like to take the next step with me, MC?" – only available if you kissed Alyssa in episode 2

Take the step: <You have sex with Alyssa>

Don't take the step: <Nothing>

### Living situation

MC: "(Yeah, I think it's time to decide that definitively.)"

Here: <You'll spend the night with Alyssa> – only available if you were invited by her

Julia: <You'll spend the night with Julia > - only available if you were invited by her

Chloe: <You'll spend the night with Chloe > - only available if you were invited by her

Sue: <You'll spend the night with Sue> – only available if you were invited by her

Dylan: <You'll spend the night with Dylan >

### Enjoy the last scenes of the episode.

### Episode 5 – Fresh Parties

# After the introductory scene, the episode starts in a different place, according to your last choice of episode 4

Scene location: Julia's room

### **Escaping Julia's Bedroom**

You: "God damn it!" – only available if you kissed Julia in episode 2

Window: <You escape without Julia's mother seeing you>

Under the bed: <You escape, but Julia's mother sees you>

# **Scene location: College**

### Economy 101

Professor: "So, what was the subject of today's class?"

Stock market: <Wrong answer>

International politics: <Wrong answer>

World economy: <Correct answer>

Ask Dylan: <Wrong answer>

### **Talking about Dylan**

Professor: "So, what do you say?"

Defend Dylan: FP Dylan + 1

Apologize: FP Dylan – 1

### **Gabby**

Gabby: "So, what's going on in your life?"

Talk to Gabby: < Opens new dialogue options>

Gabby: "Are you ready?"

I'm ready: <You have sex with Gabby>

Not now: < Nothing>

Don't talk to her: < Nothing>

#### A deal with Devilla

Devilla: "Where are you going with this?"

Ask Devilla for help: <Devilla will agree to help you if you've finished The Test, or she will give you other options>

Devilla: "So, what do you say?"

Accept Devilla's job: < Devilla will need your help later in the game>

Don't accept the job: <Nothing>

Don't ask Devilla for help: <Nothing>

### Scene location: Lily's house

### Lily wants to party

Lily: "Unless you want to..."

Stay: <New dialogue options, RP Lily + 1>

You: "Then let's have a party"

Put on some upbeat music: <Nothing>

Put on some calm music: <Nothing>

Lily: "...no, I hope you want me too."

I want you: <Sex scene with Lily>

Not now: < Nothing>

Leave: <You leave Lily's house>

### **Scene location: Fraternity Party**

#### **Beer pong**

MC: "(But actually, I would also like to win.)"

Miss on purpose: FP Dylan + 1

Try to win: < Nothing>

### Julia on the balcony

Julia: "Shall we?" – only available if you kissed Julia in episode 2

We shall: <Sex scene with Julia>

Better not: < Nothing>

# **Scene location: The Ball**

# **Storage room**

Emily: "Are you really going to let him go?"

Release Sam: <Choice will affect the beginning of Season 2>

Interrogate Sam: <Choice will affect the beginning of Season 2>

# Enjoy the last scenes of the episode.

# Episode 6 – The Return

### **Scene location: Fred's house**

#### **Hideout**

Fred: "But I hope you can find it in your heart to forgive me, son."

I forgive you: <Fred will positively remember this choice>

I need more time: <Nothing>

#### **Basement**

MC: "It wasn't what I had imagined."

Check in on Sam: <Sam will positively remember this choice>

Don't check in on Sam: < Nothing>

#### The nurse

MC: "(I should say something.)"

Flirt with her: <Sex scene with Carolyne>

Don't flirt: < Nothing>

#### The return

MC: "(What Sam said, it was all a misunderstanding, right?)"

I talked to Sam: <Fred will remember this choice>

Don't say anything: <Nothing>

### Scene location: The motel

### **Investigation with Chloe**

Chloe: "Carlos Gonzalez..." - choices only available if you have 8 or more RP with Chloe

Give Chloe a massage: RP Chloe + 1

Don't massage Chloe: <Nothing>

#### The news

MC: "(Maybe I should call Lily and let her know that Sam is fine.)"

Call Lily: <New dialogue options, RP Lily + 1>

MC: "(What will I tell her?)"

Just enough to calm her down: <Lily will remember this>

Tell her everything: <RP Lily + 1>

Don't call Lily: < Nothing>

### Scene location: The woods

#### Bike ride

Police Officer: "May I know what you two are doing here?"

Tell him about Fred's wallet: <Will lead the police to Fred>

Don't say anything: <Gives Fred a chance to escape the police>

### Scene location: Chloe's home

#### Chloe's invitation

MC: "(An invitation to have sex?)"

Follow Chloe to her room: <Sex scene with Chloe> - choice only available if you have 8 or more RP with Chloe

Stay on the couch: <Nothing>

### Thinking about a threesome

Chloe: "I don't want to force you into anything."

I'm on board: <RP Chloe + 1>

I have to think about it: <Nothing>

Better not: < Nothing>

### **Conversation about Julia**

Chloe: "What would you do?"

Pretend nothing happened: <RP Chloe + 1>

Apologize: < Nothing>

Ask her to join us: < RP Chloe + 2>

### Fred's return

MC: "(I don't know what she's going to do with that information.)" - choices only available if you called Lily

Text her: <The police will come for Fred>

Don't text her: < Nothing>

### The police

Fred: "Don't do this to me, son."

Give back the key: <New scene>

If you forgave Fred and did not talk to the police about his wallet, he will stay and be arrested.

Otherwise, Fred will escape the police and flee.

Keep the key: <New scene >

If you forgave Fred, he will be arrested, but he will go willingly.

Otherwise, he will be arrested and be mad at you.

# **Conversation with Dylan**

Dylan: "Are you okay?"

Yes, I am: < Nothing>

No, I'm not: < Nothing>

### Enjoy the last scenes of the episode.